

Storm Drain Projects




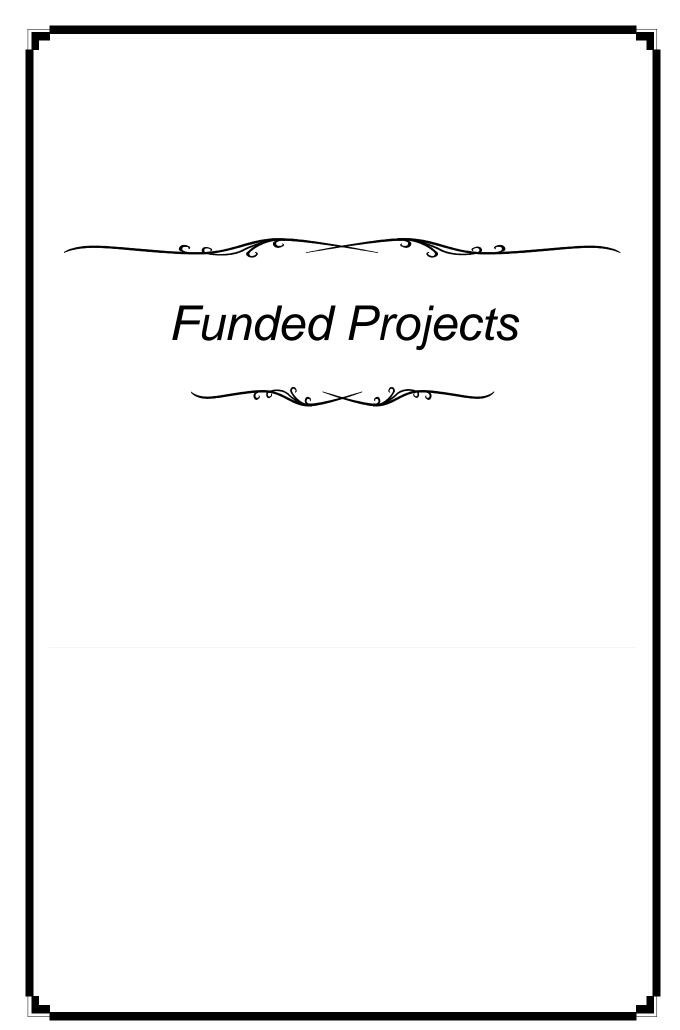


Five Year Capital Improvement Program

	Page	Expended as of # 2/29/20	Remaining Budget	Adopted 2020/21
torm Drains				
~ Funded Projects ~				
Drainage Master Plan	1	74,570	125,112	15,638
	Subtotals:	74,570	125,112	15,638
~ Unfunded Projects ~		,	,	•
Alley Drainage Improvements - Acacia Street	-	61,673	-	-
Catch Basin - Mission Boulevard (at Phillips Drive)	-	51,460	-	-
City Facilities Drainage Upgrade	-	-	-	-
Storm Drain - East End Avenue (Mission Blvd to San Antonio Wash)	-	-	-	-
Storm Drain Facility and Pavement Reconstruction - Lincoln Ave & Como Dr	-	-	-	-
Storm Drain Facility - Mission Boulevard and Reservoir Street	-	-	-	-
Storm Drain Facility - Paige Drive (N/O Sunset Dr)	-	-	-	-
Storm Drain Facility Reconstruction - 515 E. McKinley Avenue	-	-	-	-
Storm Drain Facility Reconstruction - Palomares Street and First Street	-	-	-	-
Storm Drain Facility Upgrade - 1234 W. Eighth Street	-	-	-	-
Storm Drain Improvements - 1257 Colfax Court	-	-	-	-
Storm Drain Improvements - Densmore Street and Alvarado Street	-	-	-	-
Storm Drain Improvements - Holt Avenue and Fairplex Drive (N/W Corner)	-	-	-	-
Storm Drain Improvements - Pavilion Drive and Breon Street	-	-	-	-
Storm Drain Inlet Full Capture Trash Devices	-	-	-	-
Storm Drains - Regional Basins	-	-	-	-
Storm Drain Study and Improv - Jefferson/Eleanor & McKinley/Palomares	-	-	-	-
Storm Water Lift Stations Rehabilitation	-		-	-
	Subtotals:	113,133	-	-
Storm Drains Cates	gory Totals:	187,703	125,112	15,638

Plan 2021/22	Plan 2022/23	Plan 2023/24	Plan Beyond 2024	Total Project Cost	Impact to Future Operating	Project Number
<u>-</u>	-	-	<u>-</u>	215,320	Minimal	81053
-	-	-	-	215,320		
-	-	-	517,327 202,540	579,000 254,000	Minimal Minimal	67773 67658
- -	-	-	50,000	50,000	Minimal	Unassigned
-	-	-	1,500,000 125,000	1,500,000 125,000	Minimal Minimal	Unassigned Unassigned
- -	-	-	150,000 175,000	150,000 175,000	Minimal Minimal	Unassigned Unassigned
-	-	-	125,000 170,000	125,000 170,000	Minimal Minimal	Unassigned 67915
-	-	-	175,000 100,000	175,000 100,000	Minimal Minimal	Unassigned Unassigned
-	-	-	115,000	115,000	Minimal Minimal	Unassigned
- -	-	-	1,400,000 150,000	1,400,000 150,000	Minimal	Unassigned Unassigned
516,000	-	-	3,140,000	516,000 3,140,000	Minimal Minimal	81057 Unassigned
- 225,000	- -	-	1,500,000	1,500,000 225,000	Minimal Minimal	Unassigned 81056
741,000	-	-	9,594,867	10,449,000	•	
741,000	-	-	9,594,867	10,664,320		





Capital Improvement Program Project Details

Project Title: Drainage Master Plan

, <u> </u>									
Project Description: This project will document methods and results of the stormwater system capacity and he necessary improvements to address stormwater collection and conveyance. Additionally, it will evaluate current asset tracking and assess maintenance needs. The Master Plan will also prioritize capital improvement brojects (CIPs) to address the following: capacity deficiencies, water quality, groundwater recharge, and									
additional stormwater program implementation needs in terms of equipment and staffing. Department / Division									
Description changed FY 20-21) Water Resources									
Project Manager									
								-	_
								Chris	Diggs
Council District:		3	- 4	<u> </u>	Citywide	Outside	City limits		
Project Statistics: Origination Yr:		2011-12 Yr	Amended:	2020-21	Change	s from Pri	or Year:	☐ No	✓ Yes
Financial Requirements:									
Funding Summary Total Proj Cos Impact on Future Operating Costs	_		_	d \$ 215,320		otal Unfun	-	o Fund #_	592
			Funding Allo	cation					
		YTD Costs	Remaining	Fiscal	Plan	Plan		Plan	Plan
Funding Source(s)	Restr Fund	50100100	Budget	2020-21	2021-22	2022-2)23-24	Beyond 2024
Series "AG" Bond Proceeds	N	70,030	-	-					
Series "AU" Bond Proceeds	N	1,928	-	-					
Series "BC (AG)" Bond Proceeds	N	2,449	67,203	3,777					
Series "BG (AU)" Bond Proceeds	N	163	57,909	11,861					
Total		74,570	125,112	15,638	-		-	-	-
Pending									
Unfunded									
			Project Loc	ation					
Drainage Master Plan Compared From No. Co									
SANTA CLARA DR SANTA DR									



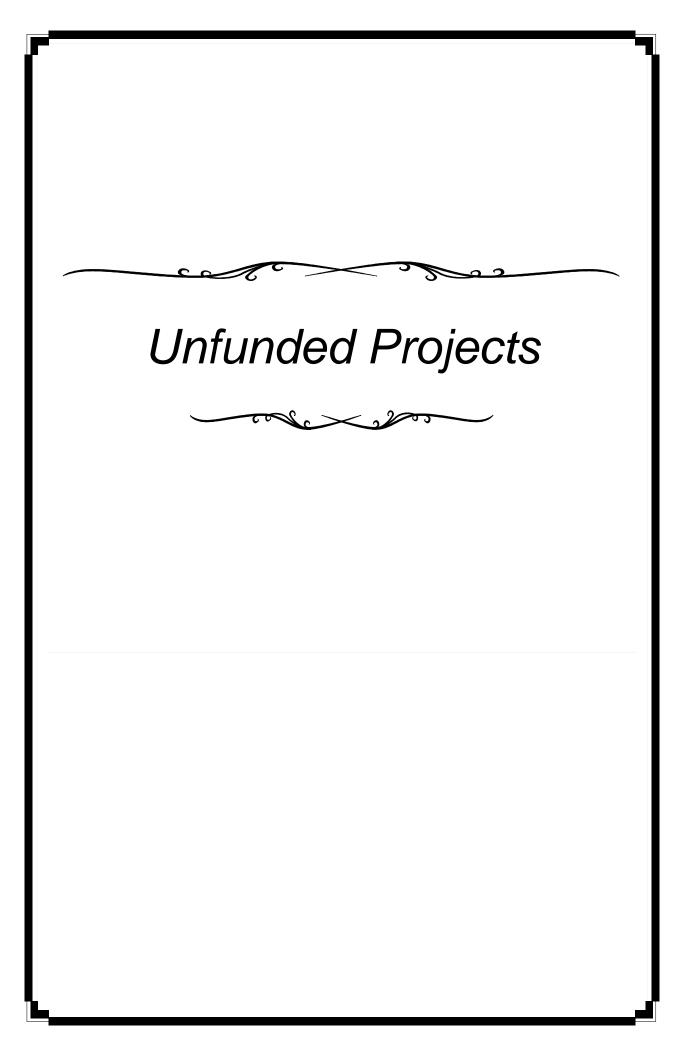
Partially Funded Projects





No Projects In This Section





CITY OF POMONA Capital Improvement Program Unfunded Storm Drain Projects

Council Request	Council District	Project Title	Estimated Cost	Origination Year	
Request	6	Alley Drainage Improvements - Acacia Street	Provide alley grading and drainage improvements at Acacia Street and adjacent	579,000	FY 97-98
	5	Catch Basin - Mission Boulevard (at Phillips Drive)	Correct street drainage problems with the construction of catch basins at the southwesterly corner of the intersection and connecting the basins to an existing storm drain	254,000	FY 95-96
	Citywide	City Facilities Drainage Upgrade	Provides for a survey of existing City facilities for National Pollutant Discharge Elimination System (NPDES) Storm Water Pollution Prevention Plan (SWPPP) and related requirements	50,000	FY 10-11
*	3	Storm Drain – East End Avenue (Mission Blvd to San Antonio Wash)	Construct the storm drain system to connect to existing drainage system at Mission Boulevard and connect to the San Antonio Wash south of Ninth Street (approximately 2035 1.f.)	1,500,000	FY 10-11
*	4	Storm Drain Facility and Pavement Reconstruction – Lincoln Avenue and Como Drive	Storm drain facility and reconstruction of storm drain outlet pipe, curb, gutter, and removal/replacement of existing pavement at Lincoln Avenue and Como Drive	125,000	FY 10-11
*	3	Storm Drain Facility - Mission Boulevard and Reservoir Street	Construct catch basins and connect existing storm drain facility to new catch basin and connect into existing storm drain in Reservoir Street	150,000	FY 10-11
*	6	Storm Drain Facility - Paige Drive (N/O Sunset Dr)	Upgrade an existing drainage facility in need of upgrading due to drainage issues on Paige Drive	175,000	FY 10-11
*	4	Storm Drain Facility Reconstruction - 515 E. McKinley Avenue	Reconstruct catch basins, connector pipes, curb, gutter, and remove/replace existing pavement at 515 E. McKinley Avenue	125,000	FY 10-11
*	2	Storm Drain Facility Reconstruction – Palomares Street and First Street	Repairs as determined by ACE analysis to correct drainage issues at Palomares Street and First Street	170,000	FY 10-11
*	2	Storm Drain Facility Upgrade - 1234 W. Eighth Street	Construction, dependent upon a drainage study, that will upgrade drainage for street that is not a through street, does not have a cul-de-sac at its terminus and has no drainage facility to collect and redirect a storm run-off to an approved drainage structure	175,000	FY 10-11

CITY OF POMONA

Capital Improvement Program Unfunded Storm Drain Projects

Council Request	Council District	Project Title	Project Description	Estimated Cost	Origination Year	
*	2	Storm Drain Improvements – 1257 Colfax Court	Construct a collection facility and drainage lines to outlet to the street via the p.c.c. curb to correct drainage issues caused by construction of a concrete drainage swell on property northerly and adjacent to 1257 Colfax Court, which is causing flooding on the Colfax property	100,000	FY 10-11	
*	4	Storm Drain Improvements – Densmore Street and Alvarado Street	Reconstruct curb, gutter, curb returns, curb access ramps, spandrels, cross gutters, sidewalk and a.c. pavement removal and replacement to correct excessive ponding at the intersection of Densmore Street and Alvarado Street	115,000	FY 10-11	
*	1	Storm Drain Improvements – Holt Avenue and Fairplex Drive (N/W Corner)	Underground a section of an existing open channel northwesterly from Fairplex Drive and Holt Avenue through private property	1,400,000	FY 02-03	
*	1	Storm Drain Improvements – Pavilion Drive and Breon Street	Make improvements including but not limited to the reconstruction of curb, gutter, curb returns, curb access ramps, spandrels, cross gutters, sidewalks and a.c. pavement removal and replacement to correct excessive ponding at the intersection of Pavilion Drive and Breon Street	150,000	FY 10-11	
	Citywide	Storm Drain Inlet Full Capture Trash Devices	Trash Provisions (Order 13383) adopted by the State Water Resources Control Board require full capture trash devices in all priority land use areas (PLUs) which this project will install/retrofit in 610 identified catch basins	516,000	FY 20-21	
	Citywide	Storm Drains – Regional Basins	Provides for a minimum of two regional storm water infiltration basins (San Jose/Thompson Creek watershed and Chino Creek watershed). There will be five phases: I – Preliminary Study; II – Preliminary Geotechnical; III – Conceptual Selections & Design; V – Construction. This is part of the City's WMP/CIMP implementation mandated by the Regional Water Board. We technically have until 2026 to capture 205 acre feet of water in the San Gabriel River Watershed (which San Jose/Thompson Creek essentially drains to) and 203 acre feet of water in the Santa Ana River Watershed (which is Chino Creek/San Antonio Creek). Basins/project cost will increase (more than CPI) each year, and starting early should minimize cost	3,140,000	FY 16-17	

CITY OF POMONA Capital Improvement Program Unfunded Storm Drain Projects

Council Request	Council District	Project Title	Project Description	Estimated Cost	Origination Year
*	4	Storm Drain Study and Improvements – Jefferson Avenue/Eleanor Street and McKinley Avenue/Palomares Street	Provides for a drainage study and improvements in the local areas of Jefferson Avenue at Eleanor Street and McKinley Avenue at Palomares Street. Remediation of any implied drainage problem as set forth in the study will be implemented as feasible for the future CIP	1,500,000	FY 05-06
	1,4	Storm Water Lift Stations Rehabilitation	Five storm water lift stations located at railroad crossings which are designed to pump water out of the undercrossing beneath the railroad tracks need rehabilitation of pumping equipment, grating system, electrical, and telemetry	225,000	FY 19-20